

# Prairie Piecemakers Quilters' Guild

Website: www.prairiepiecemaker.com

Facebook: Prairie Piecemaker Quilters' Guild

Newsletter: newsletterppm@gmail.com Email: ppmqguild@gmail.com

Prairie Piecemakers Quilters' Guild

Box 33043, Cathedral P.O.

Regina, SK S4T 7X2

Copyright: Prairie Piecemakers Quilters' Guild Inc.

#### Meeting Dates 2022-2023

Good Shepherd Lutheran Church 3825 Hillsdale Street Regina SK

First Tuesday of the month at 7 pm: \*March 7, 2023 April 4, 2023 May 2, 2023 June 6, 2023 \* ZOOM MEETINGS

DISCLAIMER Information contained herein regarding any specific person, commercial product, or service by trade name, trademark, manufacturer, or otherwise, does not constitute or imply its endorsement, recommendation, or favouring by Prairie Piecemakers Quilters' Guild or its directors

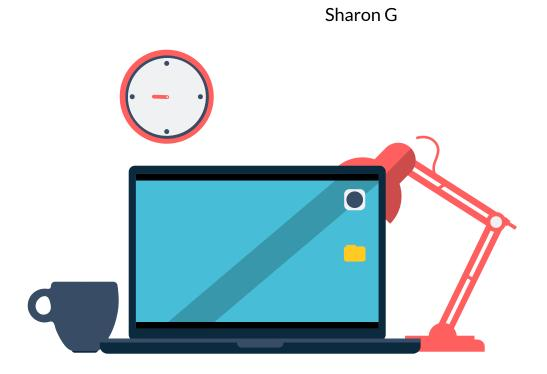
# **President's Message**

We had our first Zoom sew day in February, and it was a lot of fun! Although I suddenly had great sympathy for those who use zoom on their phone as I somehow kept getting a message what I was in "Safe Driving Mode" and could not unmute.

My own technical difficulties aside, I have to say it was a great way to spend a few hours quilting with friends, but in the comfort of your own sewing room.

It was also fun to see what everyone was working on, and loads of tips were shared. Kudos to Lynn Bryan for heading it up.

I think from the response, we'll have more Zoom sew days in our future. I hope you can join in!



# Agenda

### March 2023 Agenda

Welcome	Sharon
Program intro	Linda
Program	Cheryl Arkison
(expect 45 - 60 minutes)	

breakout rooms - 10 mins

President's Report	Sharon			
Program Report	Linda			
Workshop Report	Sharon			
Nomination Committee Report Jymmi Kaye				
Zoom Sew day	Lynn			
Mystery Quilt	Tannis			
Membership Report	Cheryl			
Door Prizes	Sharon			
Show and Share	Everyone			
Adjourn				

Next meeting is April 04, 2023 in person at Good Shepherd Lutheran Church

## **UFO Challenge**



# TEAM A 62 points TEAM B 52 points

# **TEAM C 73 points**




24 - 810 CENTENNIAL BLVD WARMAN, SK SOK 4S1 (306) 384 7858 TINYSTITCHQUILTSHOP@GMAIL.COM

SHOP ONLINE: WWW.TINYSTITCHQUILTSHOP.COM



TINY STITCH QUILT SHOP INC.





# We look forward to seeing at the store to check out our new arrivals

### Check out our website for upcoming classes

https://www.sewcindy-rella.com/module/events.htm

2-1230 St John Street Regina, Saskatchewan Phone: 306-585-2227

# Second Story Quilting

Widebacks and Quilters Dream Batting



Fit For a Queen by Westrade Wide range of colors ~ Cotton and Flannel ~110"x108"

**Quilter's Dream Batting** Cotton, Poly and Orient - King cuts (122"x108")

**Christa Marcotte** 306-421-7056 www.secondstoryquilting.com https://www.facebook.com/secondstoryquilting



#### **Computerized Longarm Quilting**





**Offering:** large selection of wide fabric: Cotton, Flannel, & Fireside 50/50 Cotton-Bamboo & 100% Arctic Cotton Batting Plus. We also sell regular fabric, notions, patterns and more..

Open 9 to 5 Mon-Friday & most Saturdays (call ahead)

76 Halifax Ave Melville, SK Phone: 306 760-1573 or 306 728-8199 cell innovativequilting@sasktel.net

"IT'S NOT A QUILT UNTIL IT'S QUILTED"



# admire air 7000



one-touch air-threading coverlock machine

# **Program Information**

### Cheryl Arkison will be our March 7th , Zoom presenter.

Back when I started quilting it was practically unheard of for a 23 year old to do so, but there I was. Now, over 20 years later I haven't stopped. In addition to my own creative work, I love to teach, write books, spread the gospel of improv, and design quilts. Every now and then I make a garment, my Grade 8 Home Ec Teacher would be proud.

When it comes to making I am happy to make what inspires. I am well known for my use of bold colour and the quiet whispers of low volume fabrics but I will use anything in between as well. Use what you love, make what makes you happy. Just get your butt in the seat and sew. I am a huge proponent of play and though The Quilters' Playcation lead us all on adventures!

In the past decade I've published three books: Sunday Morning Quilts (co- authored with Amanda Jean Nyberg, A Month of Sunday, and You Inspire Me to Quilt. I've also travelled the world to teach quilting. In between I am raising 3 active kids and running a business with my husband. Sometimes, I sleep.




# Improv is My Love Language





# **Program Information Con't**

For April two guild members will be sharing their experience and photos of the 2022 Birmingham Quilt Festival



TREAT YOUR SEWING MACHINE TO A SPA!

Is your sewing machine telling you it's time? Call or text me (Darcy) in Regina at 306-501-2771.

Or send me an email to darcyzee@hotmail.com You can also visit my website at www.sewingmachinecleaningandrepairs-regina.ca GREAT RATES!



Canadian Quilter's Association February 27, 2023

Hello Quilters,

Happy to announce that registrations for Quilt Canada 2023 in Halifax open this Wednesday March 1! Members and non-members alike are excited to attend our inperson conference on the east coast. If you've been working on our 2023 Quilt Along – "Sea You in Nova Scotia" – you already have had a glimpse of the beauty Halifax has to offer. Come for the conference and stay for a vacation in the Maritimes. Hope you can join us in June!

Coming up...

Have you been working on the 2023 Quilt Along, "Sea You in Nova Scotia'? Post your progress on Facebook in the Canadian Quilters Association – Quilting Projects group. Upcoming Webinars, David Owen Hastings on March 15.

Are you a quilter who uses repurposed materials? Share photos of your quilts/quilted projects for display in our online gallery. Deadline is coming up on Global Recycling Day – March 18. Learn about the Sustainability Challenge.

News about Quilt Canada 2023... Quilt Canada Registration opens March 1.

To help with planning your week, review the full schedule of classes and lectures, as well as our Week at a Glance.

Sharon Fisher teaches in the true traditional style of quilting by sharing her skills and passions with other beloved quilters.

Book your hotel soon. Special prices available until early May.

Opportunities available if you are interested in volunteering at Quilt Canada 2023.



# **Quilt Guild Challenge**



Guild Challenge on a monochromatic quilt is due April 4, 2023. Everyone should bring their finished project to show at the guild meeting.

Our challenge this year will be making a monochromatic lap size quilt. For the challenge keep the size: **width between 36"-40" and then the length between 40"-50".** 

Rules:

The quilt is to be a monochromatic colour scheme which means the colour is in one family of colour. Monochromatic is all about one colour and using tints, shades and tones of that colour to make it stand out. Using different values is a key to making an effective monochromatic quilt.

You can use any pattern of your choosing or create your own.

What are tints, shades and tones? Tints are colours with white added, shades are colours with grey added, and tones are colours with black added. By using a variety of light, medium and dark values of the same colour will provide contrast and add to the piece you create.

These quilts can be donated to Connecting Threads or made for yourself.



21 N Main St Crosby, North Dakota P: (701) 965-5000 https://www.pleasantpheasantfabrics.com/

check us out on Facebook too at:

https://www.facebook.com/PleasantPheasant Fabrics/



# Chitter Chatter Fabrics

QUALITY QUILTING FABRICS AND NOTIONS

6070 Beatty Road, Abbotsford, BC Tuesday - Saturday 9-5

In-Store and Online Shopping Quick Order Fulfillment Great Shipping Rates

Visit us at: www.chitterchatterfabrics.com 604-856-0420



# Regina District Modern Quilt Guild (RDMQG)

March is a month of change with the beginning of spring, St Patrick's Day, the changing of time for all of those around us, and an exciting new chapter for RDMQG with an exciting partnership at a new location where our amazing group dynamics will continue to grow. New people, new ideas, new projects!

More to share for April...

Many thanks to Darla and Beth, two new members to our quilting community who hosted a wonderful retreat at Pense at the end of February.

Let your quilting happen!

Contact us at rdmqg1@gmail.com

Follow us on Facebook

Ruth B



### **Colleen's Quilting** Longarm Quilting

Colleen Matheson 290 Qu'Appelle Drive West mathesonc@sasktel.net Lumsden SK **306-731-3603** SOG 3C0 APQS Milennium





But this is very definitely a GOOD sign. And when you see a good sign you should heed it. So do come in to the shop when you are in Saskatoon or swing by the website. Always the best fabric, plus thread, fat quarters, notions, kits and more. Check out a new Bernina or Juki machine.

follow us on instagram and facebook www.periwinkle.biz 270 - 2600 Eighth St. E., Saskatoon, SK ph: 306-933-3072 e-mail: periwinkle@sasktel.net



# BRODERICK GARDEN CENTRE FABRIC | CRAFTS



### LONGARM QUILTING SERVICES



### **Quilter's Collection**

<u>Festival of Quilts – Heritage Park Calgary</u> - May 27 – 29, 2023 Quilt Shops \* Two Days at Festival \* Special Event Saturday \* All Breakfasts Missouri Star – June 03 – 12, 2023

Two Days & Trunk Show at MSQC \* Int'l Quilt Museum Behind the Scenes \* Amish Country Tour \* Many Quilt Shops \* All Breakfasts, 3 Lunches, 4 SEWcials

Sister's Oregon - Outdoor Show July 06 - 13, 2023

World's Largest Outdoor Quilt Show \* Cannon Beach – Coastal Oregon \* Leavenworth Bavarian Town \* Many Quilt Shops \* All Breakfasts \* Block Party



<u>www.corbentours.ca</u> 1.306.533.0860



### **Quilts for Survivors**

Come & Go Sew Days

Friday March 31, 2023 (10am – 9pm) Saturday April 1, 2023 (10am – 4pm) St. Paul's Cathedral 1861 McIntyre Street

What to bring: Sewing Machine (foot control & cord) Thread Extension cord Fabric (bring your scraps) Notions Bag (scissors, pins, etc) Bagged Lunch (kitchen available) Sense of Humour & Desire to Help and have Fun Wear Orange to Support our Survivors

> Supplied: Pre-cut block kits Pre-cut quilt top kits Variety of patterns & ideas Cutting Mats, Rulers, Rotary Cutters Irons & Ironing Boards Refreshments (coffee & tea) Snacks (muffins etc) Soup & Bun supper on Friday

Room is locked overnight, you can leave your machine set up for Saturday's fun. Door Prizes for Participating Questions... contact... Helen at helenjane9394@gmail.com Jacquie at jrberger@sasktel.net

# **Zoom Sew Day**

Our next Zoom Sew Saturday will be on March 11th!

The first one went amazing and we look forward to seeing you on this one!

Stay home and join us via Zoom from the comfort of your own home and sew together!

Email will be sent with the Zoom link

https://us02web.zoom.us/meeting/register/tZ0qdemgrzMiHdNPwNyPJyNMdNHTt1Y708Kk

After registering, you will receive a confirmation email containing information about joining the meeting.

### NO GUILT QUILTING Professional Longarm Quilters

With no training session involved, you can just walk in and start to load your quilt. You can also have us pre-load your guilt for a small charge. During a one-on-one session of no less than 4 hours, you may choose from many threads, and a large variety of edge to edge designs - a creation that's all your own.

If you have ever wanted to experience quilting your own quilt on a computerized machine with thousands of edge to edge designs to choose from, we have a plan for you! We're offering our computerized Gammill Statler longarm machine in a great deal. This will be a no sweat, and no stress experience

> With the lowest prices around, don't hesitate to give us a call to book your spot! You can call Colleen at 306-631-5303.


Please don't hesitate to call us for any of your longarm needs.





# March 2023 Mystery Quilt Block by Tannis Fahlman

### Size: 52 x 56 without borders and up to 66 x 70 with borders



#### Mar Make 2 - 36 ½ by 6 ½"

Fabric

Background	2 ½ Sq - 6	2 ½ x 4 ½ - 12	2 ½ x 6 ½ - 4	4 ½ x 6 ½ -4	6 ½ Sq - 2
Black	2 ½ Sq – 6	2 ½ x 4 ½ - 2			0.1044
Scrappy	2 ½ Sq – 6	2 ½ x 4 ½ - 4			

#### Directions

Sew all the 2 ½ squares to the 4 ½ by 2 ½ rectangles to make 6 ½ strips. Following the picture above sew all your 6 ½ strips together.

**Hint** Lay out the entire block. Sew the first 2 strips together. Then you just keep adding another piece of fabric until all are sewn together. Press seams to one side. Make 2 -36 ½ by 6 ½ blocks

# **Guild Officers and Directors**

President: Sharon G

Vice President: Tannis F

Treasurer: Marlene SC ppmgtreasurer@gmail.com

Secretary: Beth H

Library: Dianne P

Newsletter/Advertising: Lynn B newsletterppm@gmail.com

Program: Linda B

Communications: Jymmi Kaye D ppmqguild@gmail.com

Membership: Cheryl A & Lynne R

Workshop: Aline M

### **Guild Committees**

50/50 Draw Committee: Sheree S, Betty U

Retreats: Shannon B Jacquie B.

UFO's: Renee B Connecting Threads: Marlene SC

Library Pat P, Mary O, Linda W, Debbie W